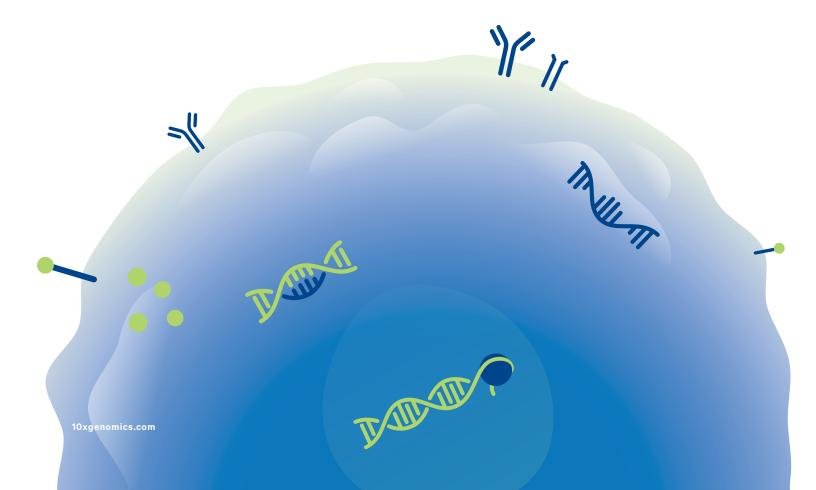




Single Cell Buyer's Guide

Gene Expression
Immune Profiling
Epigenomic Profiling
Protein Expression

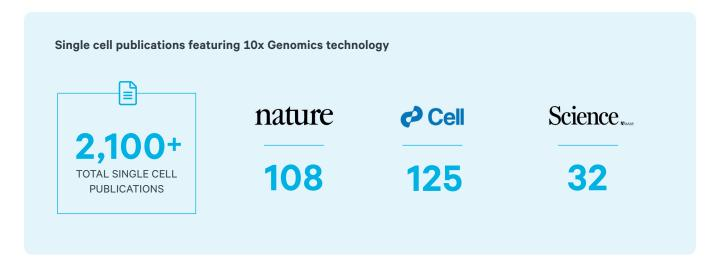




Introduction

Why single cell sequencing?

Cell heterogeneity is a key contributor to biological complexity that is often masked by bulk techniques, like RNA sequencing (RNA-seq) or microarray analysis. Rather than providing an average snapshot of how cells work, single cell sequencing technology gives researchers the ability to more fully characterize tissue heterogeneity, identify rare cell types, and dissect molecular mechanisms cell by cell. This high level of resolution leads to groundbreaking insights, as evidenced by over 2,500 publications featuring 10x Genomics technology, the majority of which use single cell approaches.



How does it work?

Single cell sequencing starts with a suspension of single cells or nuclei. Droplets containing a single cell or nucleus are generated using advanced microfluidics with a Chromium instrument. Library construction follows a streamlined workflow. After sequencing, data can be processed and analyzed using our integrated data analysis pipelines and visualization software—intuitive enough for novice users yet powerful enough for the experts. Support resources provide guidance for the entire workflow, from sample preparation to data analysis.



Tackle your single cell experiments confidently with personalized support and detailed guidance across an end-to-end workflow.

Single cell product offerings

10x Genomics provides robust solutions that let you analyze gene and protein expression, perform comprehensive immune phenotyping, and map regions of open chromatin, all at single cell resolution.

Gene Expression ←

Perform molecular and cellular characterization of cells at scale with single cell RNA-sequencing for whole transcriptome or targeted gene expression.

Immune Profiling •

Gain a comprehensive view of the immune system with paired, full-length receptor sequences from T and/or B cells, surface protein expression, antigen specificity, and gene expression, all from a single cell.

Epigenomic Profiling •

Uncover hidden insights with single cell epigenomic profiling using the assay for transposase-accessible chromatin, ATAC-seq, alone or in combination with single cell RNA-seq to simultaneously measure chromatin accessibility and gene expression.

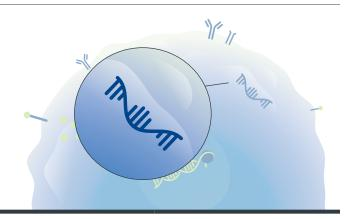
Protein Expression •

Reveal cell phenotypes and uncover functional information at single cell resolution with simultaneous measurement of hundreds of cell surface proteins and gene expression.



Single Cell Gene Expression

Characterize cellular heterogeneity, explore mechanisms driving development and disease, and trace cell lineages with comprehensive 3'- or 5'-based transcriptome sequencing at single cell resolution for hundreds to hundreds of thousands of cells.




At-a-glance comparison

Description A flexible solution providing 3' gene expression with multiomic capabilities Enhanced immune profiling combining 5' gene expression and open chromatin open chromatin open chromatin open chromatin Additional multionic capabilities Cell Surface Protein Profiling Cell Surface Protein Profiling Antigen Specificity BCR/TCR sequencing Extensions Sample multiplexing Automated workflow Automated workflow Human pre-designed and custom; Mouse custom Human pre-designed and custom; Mouse custom Standard or high Standard Sample & species compatibility Cells or nuclei Cells or nuclei Demonstrated with cell lines, primary cells, and dissociated fresh tissue and dissociated fresh tissue and dissociated fresh tissue and rat and rat and rat and rat and rate or cloud in and mouse and rat and mouse. Poemonstrated on multiple species, including human, mouse, and rat and mouse and rat and mouse. Cell Ranger Cell Ranger Cell Ranger Cell Ranger Cell Ranger Cell Ranger ARC Cell Ranger ARC Cell Ranger ARC Coud Analysis Loupe Browser Resources Product sheet Kits and part numbers		Single Cell Gene Expression	Single Cell Immune Profiling	Single Cell Multiome ATAC + Gene Expression
multiomic capabilities CRISPR Screening Antigen Specificity BCR/TCR sequencing -	Description	3' gene expression with	combining 5' gene expression	3' gene expression and
CRISPR Screening Antigen Specificity BCR/TCR sequencing Extensions Sample multiplexing Automated workflow Automated workflow Targeted gene expression panels Low, standard, or high Sample & species compatibility Cells or nuclei Tested on diverse sample types, including cell lines, primary cells, including cell lines, primary cells, including cell lines, primary cells, and dissociated fresh tissue Demonstrated on multiple species, including human, mouse, and rat Analysis software Cell Ranger Cloud Analysis Cell Ranger Cloud Analysis Antigen Specificity BCR/TCR sequencing Automated workflow Human pre-designed and custom; Mouse custom Human pre-designed and custom; Mouse custom Cells Nuclei Demonstrated with cell lines, primary cells, and dissociated fresh tissue Amplification of human or mouse TCR/BCR sequences Demonstrated on multiple species, including human and mouse Cell Ranger Cloud Analysis Cloud Analysis Cloud Analysis Cloud Analysis Colud Analysis Colud Analysis Product sheet Product sheet		Cell Surface Protein	Cell Surface Protein	
Extensions Sample multiplexing Automated workflow Automated workflow Targeted gene expression panels Human pre-designed and custom; Mouse custom Throughput Low, standard, or high Sample & species compatibility Tested on diverse sample types, including cell lines, primary cells, and dissociated fresh tissue Demonstrated on multiple species, including human, mouse, and rat Demonstrated on multiple species, including human, mouse, and rat Analysis software Cell Ranger Cloud Analysis Cell Ranger Cloud Analysis Automated workflow Human pre-designed and custom; Mouse custom Tested on diverse sample types, including cell lines, primary cells, and dissociated fresh tissue Amplification of human or mouse TCR/BCR sequences Demonstrated on multiple species, including human and mouse, and rat Analysis software Cell Ranger Cloud Analysis Coud Analysis Coud Analysis Loupe Browser Loupe V(D)J Browser Loupe Broduct sheet Product sheet Product sheet		CRISPR Screening	Antigen Specificity	-
Targeted gene expression panels Human pre-designed and custom; Mouse custom C			BCR/TCR sequencing	
Targeted gene expression panels Human pre-designed and custom; Mouse custom Low, standard, or high Sample & species compatibility Cells or nuclei Tested on diverse sample types, including cell lines, primary cells, and dissociated fresh tissue Demonstrated on multiple species, including human, mouse, and rat Demonstrated on multiple species, including human and mouse Analysis software Cell Ranger Cloud Analysis Cell Ranger Cloud Analysis Human pre-designed and custom; Mouse custom Standard Nuclei Demonstrated with cell lines, primary cells, and dissociated fresh tissue Amplification of human or mouse TCR/BCR sequences Demonstrated on multiple species, including human and mouse Cell Ranger Cell Ranger Cloud Analysis Cloud Analysis Coupe Browser Loupe Browser Loupe V(D)J Browser Product sheet Product sheet	Extensions	Sample multiplexing	Automated workflow	
Expression panels custom; Mouse custom custom; Mouse custom Throughput Low, standard, or high Standard or high Standard Sample & species compatibility Cells or nuclei Cells Nuclei Tested on diverse sample types, including cell lines, primary cells, and dissociated fresh tissue Demonstrated with cell lines, primary cells, and dissociated fresh tissue Demonstrated on fullines, primary cells, and dissociated fresh tissue Demonstrated on fullines, primary cells, and dissociated fresh tissue Amplification of human or mouse TCR/BCR sequences Demonstrated on multiple species, including human or mouse TCR/BCR sequences Demonstrated on multiple species, including human and mouse Demonstrated on multiple species, including human and mouse Demonstrated on multiple species, including human mouse, and rat Visualization software Collud Analysis Cloud Analysis Cell Ranger Cell Ranger Visualization software Loupe Browser Loupe Browser Loupe Browser Loupe V(D) J Browser Loupe Browser Loupe Browser		Automated workflow		-
Sample & species compatibility Cells or nuclei Tested on diverse sample types, including cell lines, primary cells, and dissociated fresh tissue Demonstrated on multiple species, including human, mouse, and rat Demonstrated on multiple species, including human or mouse TCR/BCR sequences Demonstrated on multiple species, including human and mouse Analysis software Cell Ranger Cloud Analysis Cells Tested on diverse sample types, including cell lines, primary cells, and dissociated fresh tissue Amplification of human or mouse TCR/BCR sequences Demonstrated on multiple species, including human and mouse Cell Ranger Cell Ranger Cloud Analysis Cloud Analysis Cloud Analysis Cloud Analysis Visualization software Loupe Browser Loupe V(D)J Browser Product sheet Product sheet				-
Tested on diverse sample types, including cell lines, primary cells, and dissociated fresh tissue Demonstrated on multiple species, including human, mouse, and rat Demonstrated on multiple species, including human and mouse Analysis software Cell Ranger Cloud Analysis Cloud Analysis Cloud Erowser Cloud Species Coll Ranger Cell Ranger Species Cell Ranger ARC Cloud Species Cloud Species Cloud Species Coll Ranger Species Cell Ranger ARC Cloud Species Cloud Species Coll Ranger Species Coll Ranger Species Coll Ranger ARC Cloud Species Coll Ranger Species Coll Ranger Species Coll Ranger ARC Cloud Species Coll Ranger Species Coll Ranger Species Coll Ranger Species Coll Ranger ARC Cloud Species Coll Ranger Species Co	Throughput	Low, standard, or high	Standard or high	Standard
Tested on diverse sample types, including cell lines, primary cells, and dissociated fresh tissue Demonstrated vith cell lines, primary cells, and dissociated fresh tissue Demonstrated on multiple species, including human, mouse, and rat Demonstrated on multiple species, including human and mouse De		Cells or nuclei	Cells	Nuclei
Demonstrated on multiple species, including human, mouse, and rat Demonstrated on multiple species, including human, mouse, and rat Demonstrated on multiple species, including human and mouse Cell Ranger Cloud Analysis Cloud Analysis Cloud Analysis Cloud Analysis Loupe Browser Loupe V(D)J Browser Product sheet Amplification of human or mouse TCR/BCR sequences Demonstrated on multiple species, including human, mouse, and rat Cell Ranger ARC Cell Ranger ARC Cloud Analysis Cloud Analysis Product sheet Product sheet	compatibility	including cell lines, primary cells,	including cell lines, primary cells,	primary cells, cryopreserved samples, and fresh- and flash-
Analysis software Cell Ranger Cloud Analysis Cloud Analysis Cloud Analysis Cloud Product sheet Cell Ranger Cloud Species, including human and mouse Cell Ranger Cell Ranger Cell Ranger Cell Ranger Cell Ranger Cell Ranger ARC Cloud Analysis Cloud Analysis Cloud Analysis Cloud Product sheet Cloupe Browser Loupe Browser Loupe Browser Loupe V(D)J Browser Product sheet				
Cloud Analysis Cloud Analysis Loupe Browser Loupe V(D)J Browser Resources Product sheet Cloud Analysis Loupe Browser Loupe V(D)J Browser Product sheet			Demonstrated on multiple species, including human	species, including human,
Visualization software Loupe Browser Loupe V(D)J Browser Loupe Browser Loupe Product sheet Resources Product sheet Product sheet	Analysis software	Cell Ranger	Cell Ranger	Cell Ranger ARC
Resources Product sheet Loupe V(D)J Browser Product sheet Product sheet		Cloud Analysis	Cloud Analysis	
Resources Product sheet Product sheet Product sheet		Loupe Browser	Loupe Browser	Loupe Browser
			Loupe V(D)J Browser	
Kits and part numbers Kits and part numbers Kits and part numbers	Resources	Product sheet	Product sheet	Product sheet
		Kits and part numbers	Kits and part numbers	Kits and part numbers

Match the scale you need for your Single Cell Gene Expression studies

From pilot experiments to comprehensive translational studies, Single Cell Gene Expression lets you scale up or down with ease. Choose the kit and instrument that work for you and your research aims.



Small scale

- Analysis of 100–1,000 cells per sample; up to 4 samples per chip
- Preliminary data for pilot studies or grant applications
- Optimization of experimental design or sample preparation
- Studies with low cell throughput needs

Kit: Chromium Single Cell Gene Expression LT

Instrument: Chromium X, Chromium iX, Chromium Controller

Standard scale

- Analysis of 500–10,000 cells per sample; up to 8 samples per chip
- Option to combine with 3'
 CellPlex sample
 multiplexing to increase cell
 and sample throughput
- Comprehensive cell or tissue characterization
- Rare cell type detection
- Analysis of precious samples with limited cell number
- Most research applications

Kit: Chromium Single Cell Gene Expression, with optional 3' CellPlex for sample multiplexing

Instrument: Chromium X, Chromium iX, Chromium Connect, Chromium Controller

*Singlets are single cells or nuclei captured after multiplet removal.

Large scale

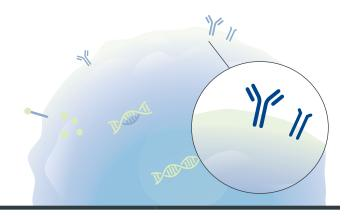
- Analysis of 2,000–20,000 cells per sample; up to 16 samples per chip
- Option to combine with 3'
 CellPlex sample multiplexing and recover up to 730,000 singlets* per chip with increased sample throughput
- In-depth characterization of numerous complex samples
- Large-scale single cell CRISPR screens
- Analysis of very rare cell types that require higher cell throughput
- Multi-sample or time course validation studies

Kits: Chromium Single Cell Gene Expression HT, with optional 3' CellPlex for sample multiplexing

Instrument: Chromium X

Single Cell Immune Profiling

Reveal the full diversity of the immune system to understand clonal expansion, accelerate immunotherapy, and investigate disease states.




At-a-glance comparison

	Immune Receptor Profiling	Immune Receptor Mapping	Single Cell 5' Gene Expression
Description	Perform BCR/TCR sequencing to obtain paired, full-length receptor sequences from T cells and/or B cells with complete isotype resolution	Determine antigen specificity by mapping B- and T-cell receptors with antigens at scale	Study innate and adaptive immunity by combining single cell 5' gene expression with multiomic profiling
Additional	Antigen Specificity	BCR/TCR sequencing	Antigen Specificity
multiomic capabilities	Gene Expression	Gene Expression	BCR/TCR sequencing
	Cell Surface Protein	Cell Surface Protein	Cell Surface Protein
Extensions	Automated workflow	-	Automated workflow
Targeted gene expression panels	Human pre-designed and custom; Mouse custom	Human pre-designed and custom; Mouse custom	Human pre-designed and custom; Mouse custom
Throughput	Standard or high	Standard or high	Standard or high
Sample	Cells	Cells	Cells or nuclei
compatibility	Tested on diverse sample types, including cell lines, primary cells, and dissociated fresh tissue	Tested on diverse sample types, including cell lines, primary cells, and dissociated fresh tissue	Tested on diverse sample types, including cell lines, primary cells, and dissociated fresh tissue
	Amplification of human or mouse TCR/BCR sequences	Amplification of human or mouse TCR/BCR sequences	Demonstrated on multiple species, including human
	Demonstrated on multiple species, including human and mouse	Compatible across species, including mouse and human	and mouse
Analysis software	Cell Ranger	Cell Ranger	Cell Ranger
	Cloud Analysis		Cloud Analysis
Visualization	Loupe Browser	Loupe Browser	Loupe Browser
software	Loupe V(D)J Browser	Loupe V(D)J Browser	Loupe V(D)J Browser
Resources	Product sheet	Product sheet	Product sheet
	Kits and part numbers	Kits and part numbers	Kits and part numbers

Adapt the scale you need for immune cell profiling

From clonotyping studies to large-scale antibody and TCR discovery projects, Single Cell Immune Profiling lets you scale up easily. Select the kit and instrument that enable your projects, from discovery to translational research.



Standard scale

- Process 500–10,000 cells per sample; up to 8 samples per chip
- Explore adaptive and innate immune cell diversity
- Identify and characterize rare cell types and biomarkers
- Analyze tissue microenvironments, disease progression, and drug immune response
- Characterize immune response to infection by measuring clonal expansion and immune cell phenotypes

Kit: Chromium Single Cell Immune Profiling

Instrument: Chromium X, Chromium iX, Chromium Connect, Chromium Controller

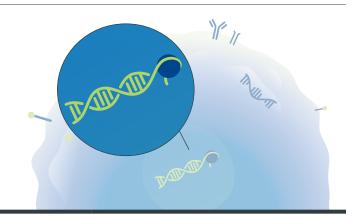
Large scale

- Process 2,000–20,000 cells per sample; up to 16 samples per chip
- Perform large-scale antibody and TCR discovery for novel antigens
- Detect ultra-rare cell populations with increased throughput and multiomic readouts
- Perform large-scale time course experiments for clonal tracking
- Achieve economy of scale for immune repertoire profiling with Targeted Gene Expression and simultaneous marker protein profiling

Kit: Chromium Single Cell Immune Profiling HT
Instrument: Chromium X

Single Cell Epigenomic Profiling

Unmask epigenomic profiles, explore gene regulatory interactions, and resolve cell lineage relationships to transform your understanding of biology and uncover hidden insights.

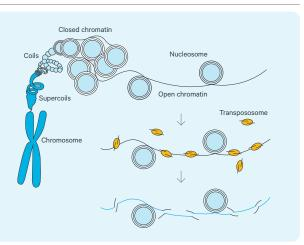


At-a-glance comparison

	Single Cell Multiome ATAC + Gene Expression	Single Cell ATAC
Description	Simultaneously profile single cell 3' gene expression and open chromatin from the same nucleus	Profile chromatin accessibility with single cell resolution
Chromatin accessibility profiling	Yes	Yes
Transcriptional profiling	Yes	No
Throughput	Standard	Standard
Sample & species	Nuclei	Nuclei
compatibility	Demonstrated with cell lines, primary cells, cryopreserved samples, and fresh- and flash-frozen tissue	Demonstrated with cell lines, primary cells, cryopreserved samples, and fresh- and flash-frozen tissue
	Demonstrated on multiple species, including human and mouse	Demonstrated on multiple species, including human and mouse
Analysis software	Cell Ranger ARC	Cell Ranger ATAC
Visualization software	Loupe Browser	Loupe Browser
Resources	Product sheet	Product sheet
	Kits and part numbers	Kits and part numbers

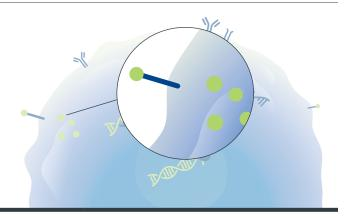
Why ATAC-seq?

The assay for transposase-accessible chromatin (ATAC) is a sequencing method that surveys the physical structure of the genome by identifying regions of open chromatin, where regulatory sequences are accessible to DNA-binding proteins. Single cell ATAC-seq can provide information about gene regulatory elements, including their cell-type specificity and binding site motifs.



Single Cell Protein Expression

Comprehensively resolve cell types and phenotypes, validate your single cell RNA-seq, and unravel cell signaling pathways to explore molecular mechanisms or transform drug discovery.

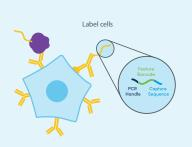


At-a-glance comparison

	Single Cell Gene Expression	Single Cell Immune Profiling
Description	A flexible multiomic solution providing single cell 3' gene expression and cell surface protein profiling	Enhanced immune profiling combining single cell 5' gene expression with cell surface protein profiling
Additional		Antigen Specificity
multiomic capabilities		BCR/TCR sequencing
Extensions	Sample multiplexing	-
Targeted gene expression panels	Human pre-designed and custom; Mouse custom	Human pre-designed and custom; Mouse custom
Throughput	Low, standard, or high	Standard or high
Sample & species	Cells	Cells
compatibility	Tested on diverse sample types, including cell lines, primary cells, and dissociated fresh tissue	Tested on diverse sample types, including cell lines, primary cells, and dissociated fresh tissue
	Demonstrated on multiple species, including human and mouse	Amplification of human or mouse TCR/BCR sequences
		Demonstrated on multiple species, including human and mouse
Analysis software	Cell Ranger	Cell Ranger
Visualization software	Loupe Browser	Loupe Browser
		Loupe V(D)J Browser
Resources	Product sheet	Product sheet
	Kits and part numbers	Kits and part numbers

Enabling multiomic cytometry

Unlike traditional flow cytometry, Single Cell Protein Expression from 10x Genomics uses Feature Barcode technology, leveraging oligonucleotide-tagged antibodies to simultaneously measure hundreds of proteins at once. With a sequencing-based readout, multiomic cytometry enables combined gene expression and protein profiling at single cell resolution for comprehensive cellular phenotyping at scale.



Instrumentation that works for you

Key to our single cell sequencing technology is the ability to generate tens of thousands of single cell partitions, each containing an identifying barcode for downstream analysis. Each of the Chromium instruments uses advanced microfluidics to perform single cell partitioning and barcoding in a matter of minutes.

Next-generation technology for ultimate single cell flexibility

The Chromium X Series is designed with modern functionality plus enhanced hardware technology to offer the most optimized approach to single cell studies, with the option to match the scale of single cell research at any level and enable routine high-throughput experiments. All of our single cell assays are supported on Chromium X Series instruments.

Learn more about the Chromium X Series





Automate your single cell workflows

Chromium Connect provides automation of the full single cell gene expression and immune profiling workflows, including cell partitioning and library construction, letting you go from single cell suspensions to up to eight sequencing-ready libraries with walk-away convenience.

Learn more about Chromium Connect

Tried and true technology for single cell studies

The Chromium Controller is our compact single cell instrument, with capacity for low- and standard-throughput solutions and support for all of our single cell assays.

Learn more about the Chromium Controller



Single Cell Buyer's Guide

Resources from 10x Genomics

We are dedicated to helping you get the most out of your 10x Genomics system by offering multiple helpful resources:

Technology brochure

Discover the power of single cell partitioning and learn how Next GEM technology enables integrated analysis of single cells at massive scale.

Learn more →

Support

Visit the support site for documentation, software, and datasets that will help you get the most out of your 10x Genomics products.

Learn more →

10x Genomics library

Learn more about what you can do with our single cell solutions from our collection of product literature, application notes, and scientific posters.

Learn more \longrightarrow

10x Genomics publications

Get inspired by more than 2,500 peer-reviewed publications and search papers by product, research area, or sample type.

Learn more \longrightarrow

10x Genomics compatible products

Access our list of key partner products that have been certified compatible to work with our various solutions.

Learn more \longrightarrow

10x Blog

Keep up to date with the 10x Genomics Blog, where you'll find everything from tips and tricks to the latest 10x news.

Learn more \longrightarrow







Ph: 0800 MSCIENCE (672 436)

Contact us